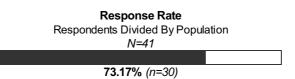
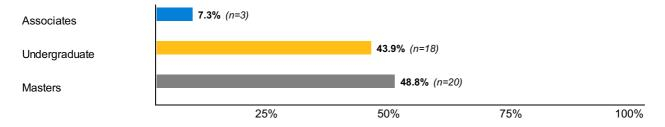




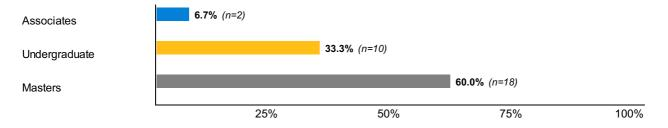
Response Rate Summary



Population By Degree Level



Respondents By Degree Level



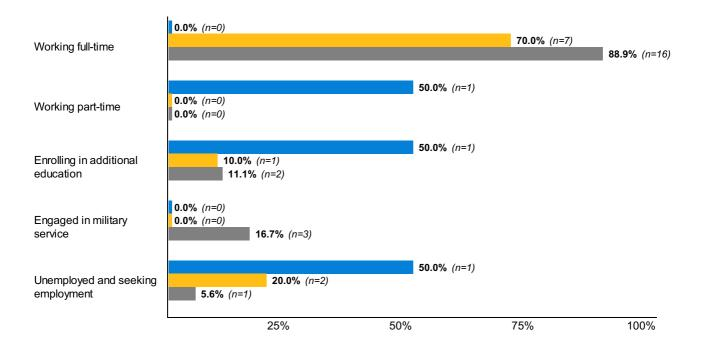




General Outcomes

Core 1: Which of the following options represent your post-graduation situation at this time? (Select all that apply)









General Outcomes

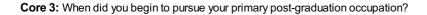
Core 2: Which of the options above would you identify as your primary status post-graduation?

	Associates n=2	Undergraduate n=10	Masters n=18
Working full-time	0.0% (n=0)	70.0% (n=7)	72.2% (n=13)
Enrolling in additional education	50.0% (n=1)	10.0% (n=1)	5.6% (n=1)
Engaged in military service	0.0% (n=0)	0.0% (n=0)	16.7% (n=3)
Unemployed and seeking employment	50.0% (n=1)	20.0% (n=2)	5.6% (n=1)

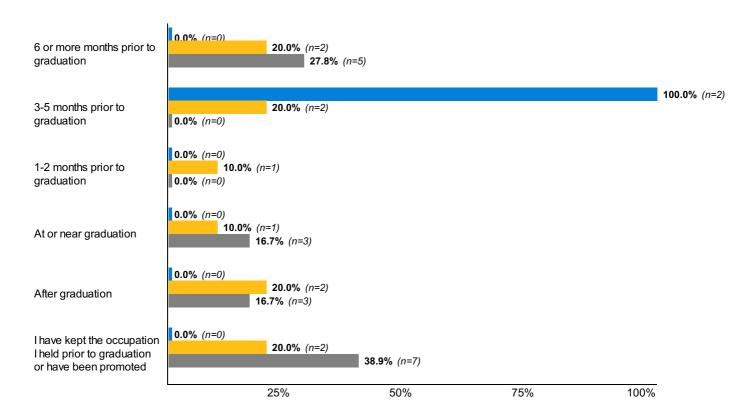




General Outcomes







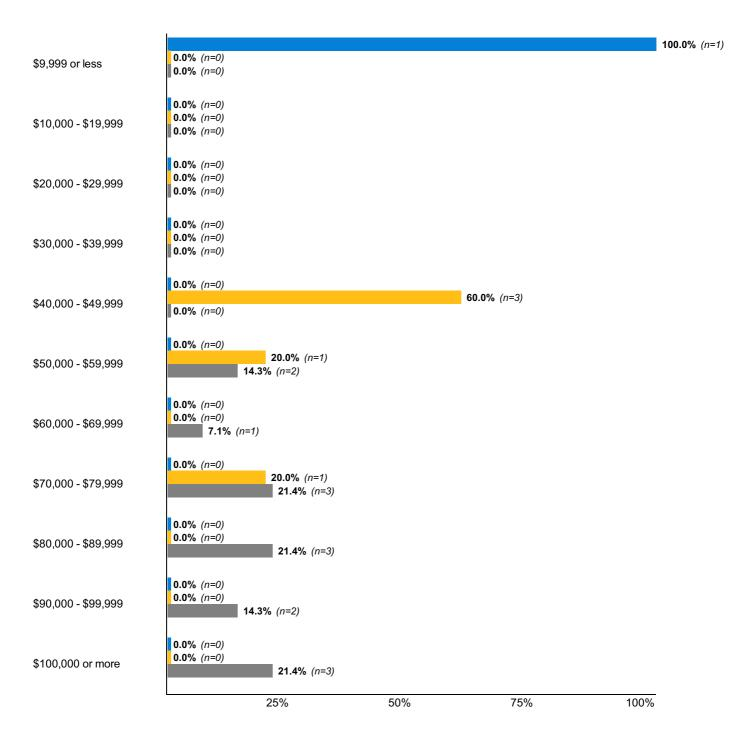
The **Outcomes** Survey



Occupation

Core 5: Please enter your expected total annual income, and if applicable, guaranteed first-year bonus below.





Overall median income: \$70,000

Median income for Associates students: \$8,000

Median income for *Undergraduate* students: **\$47,000**

Median income for *Masters* students: **\$81,000**

To protect respondent confidentiality, median incomes have been rounded to the nearest \$500 interval.





Core 6: Which of the following best describes your occupation?

	Associates n=1	Undergraduate n=7	Masters n=16
Employed by an organization	0.0% (n=0)	85.7% (n=6)	81.3% (n=13)
Engaged in military service	0.0% (n=0)	0.0% (n=0)	18.8% (n=3)
Employed in any other work category	100.0% (n=1)	14.3% (n=1)	0.0% (n=0)





Core 7: Do you/will you hold more than one paid position?

	Associates n=1	Undergraduate n=7	Masters n=16
Yes	0.0% (n=0)	28.6% (n=2)	6.3% (n=1)
No	100.0% (n=1)	71.4% (n=5)	93.8% (n=15)





Occupation: Industry

Core 9 & Core 13: Which of the following best describes the industry and job function of the occupation you do/will hold?

	Associates n=1	Undergraduate n=6	Masters n=16
Government / Public Administration	0.0% (n=0)	16.7% (n=1)	18.8% (n=3)
Mining & Metals	0.0% (n=0)	16.7% (n=1)	12.5% (n=2)
Construction	0.0% (n=0)	33.3% (n=2)	6.3% (n=1)
Engineering	0.0% (n=0)	33.3% (n=2)	6.3% (n=1)
Military & Defense	0.0% (n=0)	0.0% (n=0)	12.5% (n=2)
Oil & Gas	0.0% (n=0)	0.0% (n=0)	12.5% (n=2)
Environment	0.0% (n=0)	0.0% (n=0)	6.3% (n=1)
Energy	0.0% (n=0)	0.0% (n=0)	6.3% (n=1)
Consulting	0.0% (n=0)	0.0% (n=0)	6.3% (n=1)
Aerospace	0.0% (n=0)	0.0% (n=0)	6.3% (n=1)
Retail / Wholesale	100.0% (n=1)	0.0% (n=0)	0.0% (n=0)
Manufacturing	0.0% (n=0)	0.0% (n=0)	6.3% (n=1)





Occupation: Job Function

Core 9 & Core 13: Which of the following best describes the industry and job function of the occupation you do/will hold?

	Associates n=1	Undergraduate n=6	Masters n=16
Engineering	0.0% (n=0)	66.7% (n=4)	25.0% (n=4)
Consulting	0.0% (n=0)	0.0% (n=0)	18.8% (n=3)
Healthcare / Health Services	0.0% (n=0)	0.0% (n=0)	12.5% (n=2)
Operations	0.0% (n=0)	0.0% (n=0)	12.5% (n=2)
Risk Management / Assessment	0.0% (n=0)	0.0% (n=0)	6.3 % (n=1)
Transportation	0.0% (n=0)	0.0% (n=0)	6.3 % (n=1)
Law Enforcement / Security	0.0% (n=0)	0.0% (n=0)	6.3 % (n=1)
Retail	100.0% (n=1)	0.0% (n=0)	0.0% (n=0)
Other	0.0% (n=0)	0.0% (n=0)	6.3% (n=1)
Construction / Contracting	0.0% (n=0)	0.0% (n=0)	6.3 % (n=1)
Technician	0.0% (n=0)	16.7% (n=1)	0.0% (n=0)
Political Organization / Lobbying	0.0% (n=0)	16.7% (n=1)	0.0% (n=0)





Core 10 & Core 14: Please enter the location of your occupation.

	Associates n=1	Undergraduate n=4	Masters n=15
МТ	100.0% (n=1)	50.0% (n=2)	13.3% (n=2)
CA	0.0% (n=0)	0.0% (n=0)	13.3% (n=2)
NV	0.0% (n=0)	25.0% (n=1)	6.7% (n=1)
UT	0.0% (n=0)	0.0% (n=0)	13.3% (n=2)
AK	0.0% (n=0)	0.0% (n=0)	6.7% (n=1)
TX	0.0% (n=0)	0.0% (n=0)	6.7% (n=1)
GA	0.0% (n=0)	0.0% (n=0)	6.7% (n=1)
ОН	0.0% (n=0)	0.0% (n=0)	6.7% (n=1)
ID	0.0% (n=0)	0.0% (n=0)	6.7% (n=1)
ND	0.0% (n=0)	25.0% (n=1)	0.0% (n=0)
FL	0.0% (n=0)	0.0% (n=0)	6.7% (n=1)
MS	0.0% (n=0)	0.0% (n=0)	6.7% (n=1)
WA	0.0% (n=0)	0.0% (n=0)	6.7% (n=1)





Core 15: Which of these best describes your primary reason for being unemployed or not seeking employment?

	Associates n=1	Undergraduate n=2	Masters n=1
Unable to find employment related to career goals or area of study	0.0% (n=0)	50.0% (n=1)	0.0% (n=0)
Unable to find employment at a sufficient level of pay	0.0% (n=0)	0.0% (n=0)	100.0% (n=1)
Unable to find employment where I live or want to live	0.0% (n=0)	50.0% (n=1)	0.0% (n=0)
Unable to find any employment	100.0% (n=1)	0.0% (n=0)	0.0% (n=0)





Core 16: Have you received any offers for employment that you did not accept?

	Associates n=1	Undergraduate n=2	Masters n=1
No	100.0% (n=1)	100.0% (n=2)	0.0% (n=0)
Yes	0.0% (n=0)	0.0% (n=0)	100.0% (n=1)





Core 17: Which of these best describe your reason(s) for not accepting your offer(s)? (Select all that apply)

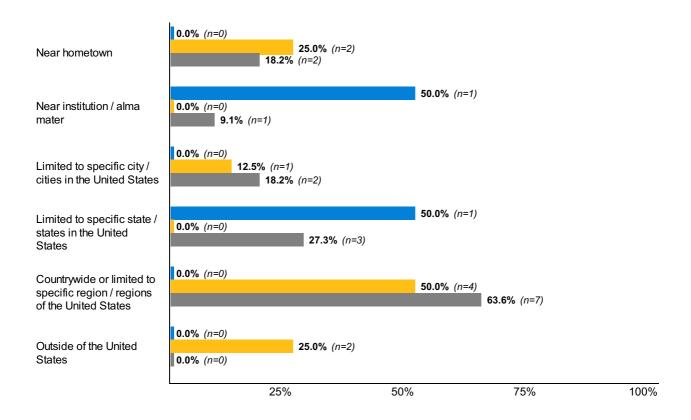
	Associates n=0	Undergraduate n=0	Masters n=1
Other	0.0% (n=0)	0.0% (n=0)	100.0% (n=1)
Position had insufficient level of pay	0.0% (n=0)	0.0% (n=0)	100.0% (n=1)





Core 18: Where geographically did you look when searching for your post-graduation occupation? (Select all that apply)









Additional Education Enrollment

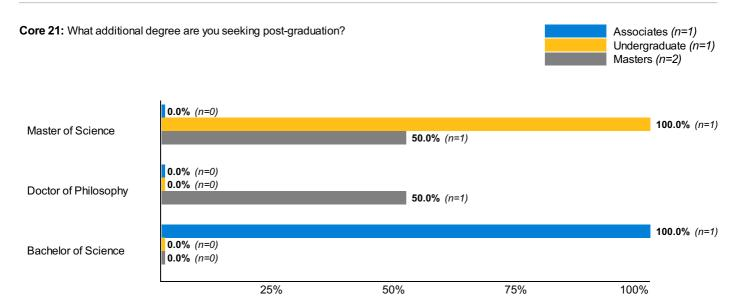
Core 20: Please answer each of the items below concerning the additional education you are pursuing.

	Associates n=1	Undergraduate n=1	Masters n=2
Engineering	100.0% (n=1)	0.0% (n=0)	100.0% (n=2)
Physical sciences	0.0% (n=0)	100.0% (n=1)	0.0% (n=0)





Additional Education Enrollment







Military Service

Core 24: In which branch of the military are you serving?

	Associates n=0	Undergraduate n=0	Masters n=3
Army	0.0% (n=0)	0.0% (n=0)	66.7% (n=2)
Air Force	0.0% (n=0)	0.0% (n=0)	33.3% (n=1)
Coast Guard	0.0% (n=0)	0.0% (n=0)	0.0% (n=0)
Marines	0.0% (n=0)	0.0% (n=0)	0.0% (n=0)
Navy	0.0% (n=0)	0.0% (n=0)	0.0% (n=0)
l'd rather not answer	0.0% (n=0)	0.0% (n=0)	0.0% (n=0)

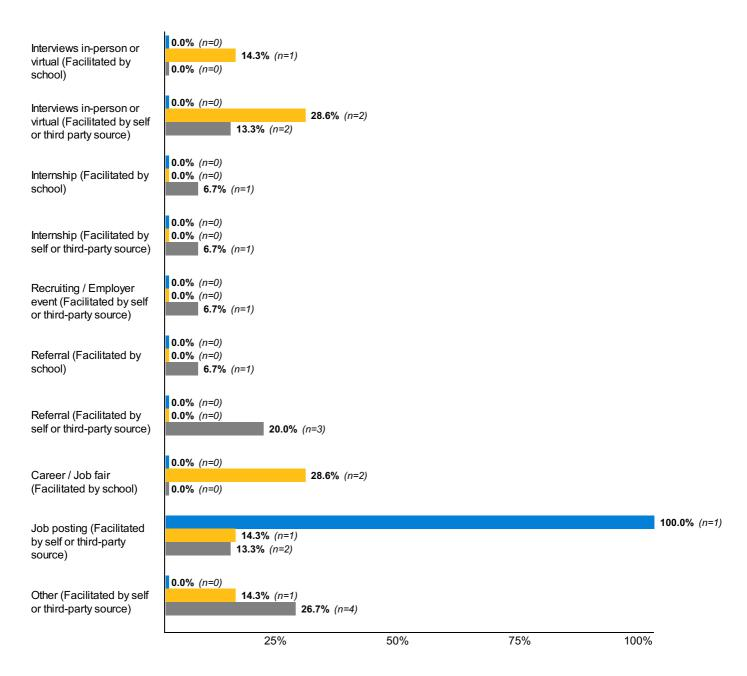
The **Outcomes** Survey



Engagement

Engagement 47: Please indicate the primary job search activity that led to the job you accepted or hold. (Select one)





The **Outcomes** Survey...



Engagement

Engagement 48: How helpful did you find each of these resources when searching for an occupation?

	Associates n=2	Undergraduate n=7	Masters n=18
Career Center Staff = Very Helpful	0.0% (n=0)	28.6% (n=2)	11.1% (n=2)
Career Center Staff = Helpful	50.0% (n=1)	0.0% (n=0)	16.7% (n=3)
Career Center Staff = Neither Helpful nor Unhelpful	50.0% (n=1)	14.3% (n=1)	16.7% (n=3)
Career Center Staff = Unhelpful	0.0% (n=0)	14.3% (n=1)	0.0% (n=0)
Career Center Staff = Very Unhelpful	0.0% (n=0)	0.0% (n=0)	0.0% (n=0)
Career Center Staff = I have never used this resource	0.0% (n=0)	42.9% (n=3)	55.6% (n=10)
Career Center Services = Very Helpful	0.0% (n=0)	14.3% (n=1)	11.1% (n=2)
Career Center Services = Helpful	50.0% (n=1)	14.3% (n=1)	27.8% (n=5)
Career Center Services = Neither Helpful nor Unhelpful	50.0% (n=1)	14.3% (n=1)	11.1% (n=2)
Career Center Services = Unhelpful	0.0% (n=0)	14.3% (n=1)	0.0% (n=0)
Career Center Services = Very Unhelpful	0.0% (n=0)	0.0% (n=0)	0.0% (n=0)
Career Center Services = I have never used this resource	0.0% (n=0)	42.9% (n=3)	50.0% (n=9)
Departmental Faculty / Staff / Services = Very Helpful	0.0% (n=0)	14.3% (n=1)	11.1% (n=2)
Departmental Faculty / Staff / Services = Helpful	0.0% (n=0)	14.3% (n=1)	33.3% (n=6)
Departmental Faculty / Staff / Services = Neither Helpful nor Unhelpful	100.0% (n=2)	28.6% (n=2)	5.6% (n=1)
Departmental Faculty / Staff / Services = Unhelpful	0.0% (n=0)	14.3% (n=1)	0.0% (n=0)
Departmental Faculty / Staff / Services = Very Unhelpful	0.0% (n=0)	0.0% (n=0)	0.0% (n=0)
Departmental Faculty / Staff / Services = I have never used this resource	0.0% (n=0)	28.6% (n=2)	50.0% (n=9)
Other Faculty / Staff / Services = Very Helpful	0.0% (n=0)	14.3% (n=1)	5.6% (n=1)
Other Faculty / Staff / Services = Helpful	0.0% (n=0)	0.0% (n=0)	22.2% (n=4)

Other Faculty / Staff / Services = Neither Helpful nor Unhelpful	100.0% (n=2)	28.6% (n=2)	11.1% (n=2)
Other Faculty / Staff / Services = Unhelpful	0.0% (n=0)	28.6% (n=2)	0.0% (n=0)
Other Faculty / Staff / Services = Very Unhelpful	0.0% (n=0)	0.0% (n=0)	0.0% (n=0)
Other Faculty / Staff / Services = I have never used this resource	0.0% (n=0)	28.6% (n=2)	61.1% (n=11)
Academic Advising Staff / Services = Very Helpful	0.0% (n=0)	28.6% (n=2)	5.6% (n=1)
Academic Advising Staff / Services = Helpful	0.0% (n=0)	0.0% (n=0)	33.3% (n=6)
Academic Advising Staff / Services = Neither Helpful nor Unhelpful	50.0% (n=1)	14.3% (n=1)	11.1% (n=2)
Academic Advising Staff / Services = Unhelpful	0.0% (n=0)	28.6% (n=2)	0.0% (n=0)
Academic Advising Staff / Services = Very Unhelpful	50.0% (n=1)	0.0% (n=0)	0.0% (n=0)
Academic Advising Staff / Services = I have never used this resource	0.0% (n=0)	28.6% (n=2)	50.0% (n=9)
Alumni = Very Helpful	0.0% (n=0)	14.3% (n=1)	11.1% (n=2)
Alumni = Helpful	0.0% (n=0)	14.3% (n=1)	27.8% (n=5)
Alumni = Neither Helpful nor Unhelpful	100.0% (n=2)	28.6% (n=2)	5.6% (n=1)
Alumni = Unhelpful	0.0% (n=0)	14.3% (n=1)	0.0% (n=0)
Alumni = Very Unhelpful	0.0% (n=0)	0.0% (n=0)	0.0% (n=0)
Alumni = I have never used this resource	0.0% (n=0)	28.6% (n=2)	55.6% (n=10)
Family Members = Very Helpful	0.0% (n=0)	14.3% (n=1)	11.1% (n=2)
Family Members = Helpful	0.0% (n=0)	14.3% (n=1)	50.0% (n=9)
Family Members = Neither Helpful nor Unhelpful	100.0% (n=2)	42.9% (n=3)	16.7% (n=3)
Family Members = Unhelpful	0.0% (n=0)	0.0% (n=0)	0.0% (n=0)
Family Members = Very Unhelpful	0.0% (n=0)	0.0% (n=0)	0.0% (n=0)
Family Members = I have never used this resource	0.0% (n=0)	28.6% (n=2)	22.2% (n=4)
Bosses / Co-workers / Supervisors = Very Helpful	0.0% (n=0)	14.3% (n=1)	22.2% (n=4)
Bosses / Co-workers / Supervisors = Helpful	0.0% (n=0)	28.6% (n=2)	50.0% (n=9)
Bosses / Co-workers / Supervisors = Neither Helpful nor Unhelpful	50.0% (n=1)	14.3% (n=1)	16.7% (n=3)
Bosses / Co-workers / Supervisors = Unhelpful	50.0% (n=1)	0.0% (n=0)	0.0% (n=0)
Bosses / Co-workers / Supervisors = Very Unhelpful	0.0% (n=0)	0.0% (n=0)	0.0% (n=0)
Bosses / Co-workers / Supervisors = I have never used this resource	0.0% (n=0)	42.9% (n=3)	11.1% (n=2)

Professional Contacts / Organizations = Very Helpful	0.0% (n=0)	14.3% (n=1)	33.3% (n=6)
Professional Contacts / Organizations = Helpful	0.0% (n=0)	28.6% (n=2)	33.3% (n=6)
Professional Contacts / Organizations = Neither Helpful nor Unhelpful	50.0% (n=1)	28.6% (n=2)	11.1% (n=2)
Professional Contacts / Organizations = Unhelpful	0.0% (n=0)	0.0% (n=0)	0.0% (n=0)
Professional Contacts / Organizations = Very Unhelpful	50.0% (n=1)	0.0% (n=0)	0.0% (n=0)
Professional Contacts / Organizations = I have never used this resource	0.0% (n=0)	28.6% (n=2)	22.2% (n=4)
Peers = Very Helpful	0.0% (n=0)	0.0% (n=0)	22.2% (n=4)
Peers = Helpful	0.0% (n=0)	42.9% (n=3)	61.1% (n=11)
Peers = Neither Helpful nor Unhelpful	50.0% (n=1)	14.3% (n=1)	5.6% (n=1)
Peers = Unhelpful	50.0% (n=1)	0.0% (n=0)	0.0% (n=0)
Peers = Very Unhelpful	0.0% (n=0)	14.3% (n=1)	0.0% (n=0)
Peers = I have never used this resource	0.0% (n=0)	14.3% (n=1)	11.1% (n=2)

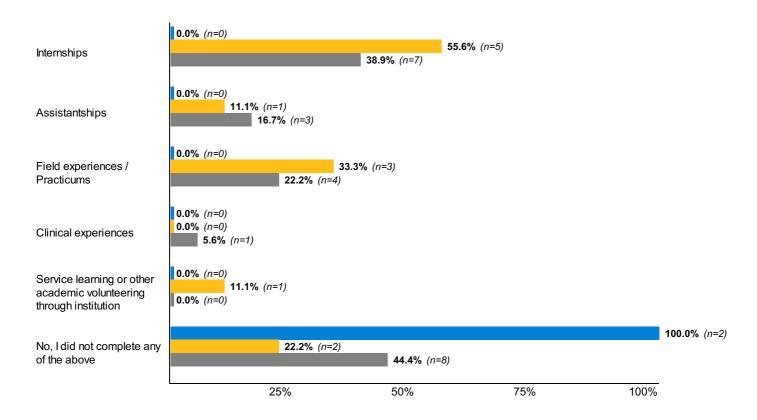




Engagement

Experiential 49: Did you complete any of the following while working on your degree? (Select all that apply)









Experiential 51: How many internships did you complete?

	Associates n=0	Undergraduate n=5	Masters n=7
1	0.0% (n=0)	0.0% (n=0)	28.6% (n=2)
2	0.0% (n=0)	40.0% (n=2)	57.1% (n=4)
3	0.0% (n=0)	60.0% (n=3)	0.0% (n=0)
4	0.0% (n=0)	0.0% (n=0)	0.0% (n=0)
5	0.0% (n=0)	0.0% (n=0)	14.3% (n=1)
More than 5	0.0% (n=0)	0.0% (n=0)	0.0% (n=0)





Experiential 52: Please indicate if these experiences were full or part-time. (Select all that apply)

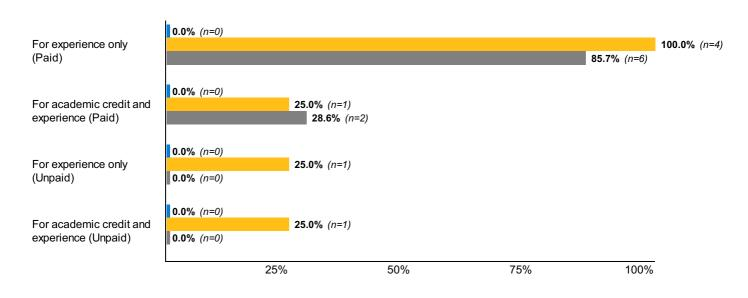
	Associates n=0	Undergraduate n=5	Masters n=7
Full-time	0.0% (n=0)	100.0% (n=5)	100.0% (n=7)
Part-time	0.0% (n=0)	20.0% (n=1)	14.3% (n=1)





Experiential 53: What types of internships did you complete? (Select all that apply)



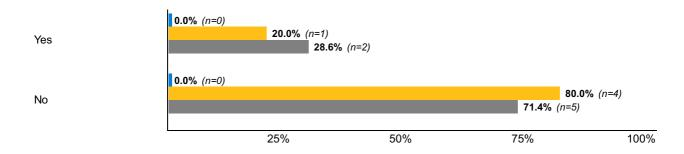






Experiential 54: Were you offered full-time employment as result of any of your internships?



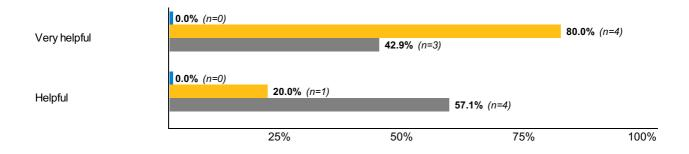






Experiential 55: Overall, how helpful were your internships in preparing you for the workplace/your career?

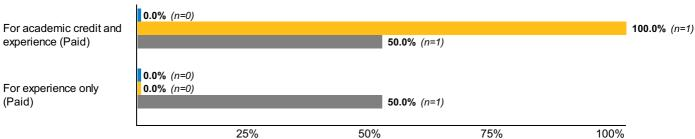
















Experiential 65: How many service learning or other academic volunteer experiences did you complete?

	Associates n=0	Undergraduate n=1	Masters n=0
1	0.0% (n=0)	0.0% (n=0)	0.0% (n=0)
2	0.0% (n=0)	0.0% (n=0)	0.0% (n=0)
3	0.0% (n=0)	0.0% (n=0)	0.0% (n=0)
4	0.0% (n=0)	0.0% (n=0)	0.0% (n=0)
5	0.0% (n=0)	0.0% (n=0)	0.0% (n=0)
More than 5	0.0% (n=0)	0.0% (n=0)	0.0% (n=0)
Other	0.0% (n=0)	100.0% (n=1)	0.0% (n=0)

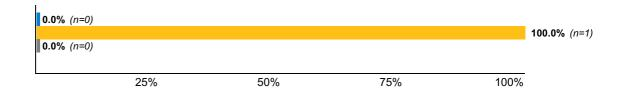




Experiential 67: What types of service learning or other academic volunteer experiences did you complete? (Select all that apply)



In conjunction with institution, but independent of coursework



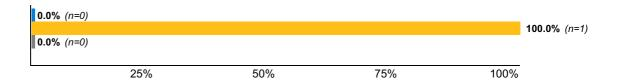




Experiential 68: Were you offered full-time employment as result of any of your service learning or other academic volunteer experiences?

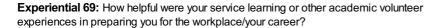























Assistantships

Experiential 72: How many assistantships did you complete?

	Associates n=0	Undergraduate n=1	Masters n=3
1	0.0% (n=0)	0.0% (n=0)	66.7% (n=2)
2	0.0% (n=0)	100.0% (n=1)	33.3% (n=1)
3	0.0% (n=0)	0.0% (n=0)	0.0% (n=0)
4	0.0% (n=0)	0.0% (n=0)	0.0% (n=0)
5	0.0% (n=0)	0.0% (n=0)	0.0% (n=0)
More than 5	0.0% (n=0)	0.0% (n=0)	0.0% (n=0)





Assistantships

Experiential 73: Please indicate if these experiences were full or part-time. (Select all that apply)

	Associates n=0	Undergraduate n=1	Masters n=3
Full-time	0.0% (n=0)	0.0% (n=0)	66.7% (n=2)
Part-time	0.0% (n=0)	100.0% (n=1)	33.3% (n=1)

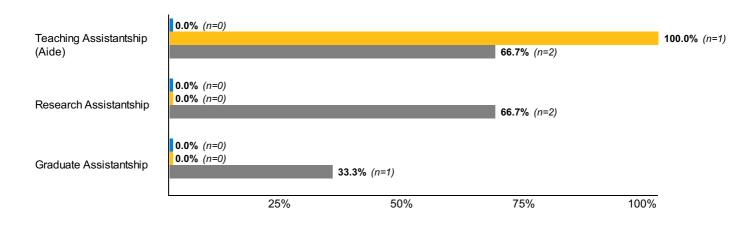




Assistantships

Experiential 74: What types of assistantships did you complete? (Select all that apply)





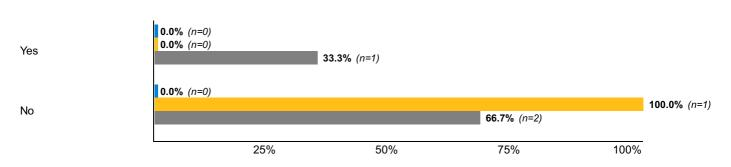




Assistantships

Experiential 75: Were you offered full-time employment as result of any of your assistantships?





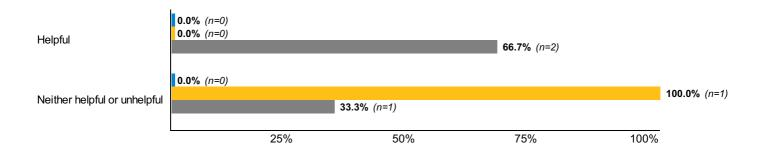




Assistantships

Experiential 76: How helpful were your assistantship(s) in preparing you for the workplace/your career?







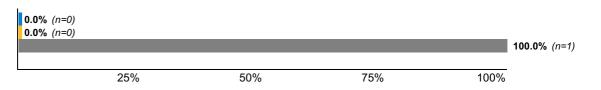


Assistantships

Experiential 78: What type of assistantship was this?



Research Assistantship







Experiential 79: How many field experiences or practicums did you complete?

	Associates n=0	Undergraduate n=2	Masters n=4
1	0.0% (n=0)	50.0% (n=1)	75.0% (n=3)
2	0.0% (n=0)	0.0% (n=0)	25.0% (n=1)
3	0.0% (n=0)	50.0% (n=1)	0.0% (n=0)
4	0.0% (n=0)	0.0% (n=0)	0.0% (n=0)
5	0.0% (n=0)	0.0% (n=0)	0.0% (n=0)
More than 5	0.0% (n=0)	0.0% (n=0)	0.0% (n=0)





Experiential 80: Please indicate if these experiences were full or part-time. (Select all that apply)

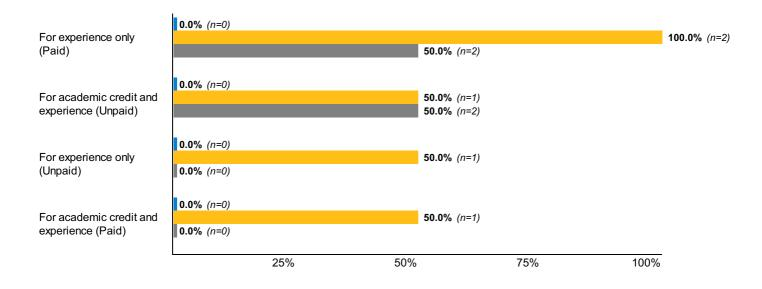
	Associates n=0	Undergraduate n=2	Masters n=4
Part-time	0.0% (n=0)	50.0% (n=1)	75.0% (n=3)
Full-time	0.0% (n=0)	100.0% (n=2)	25.0% (n=1)





Experiential 81: What types of field experiences or practicums did you complete? (Select all that apply)



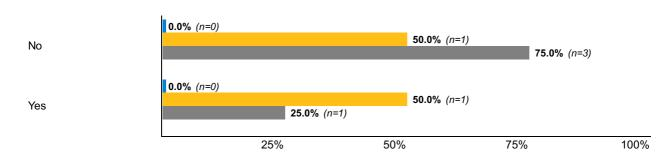






Experiential 82: Were you offered full-time employment as result of any of your field experiences or practicums?



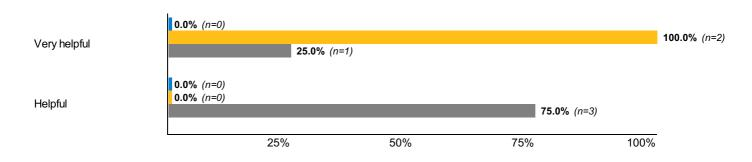






Experiential 83: How helpful were your field experiences or practicums in preparing you for the workplace/your career?





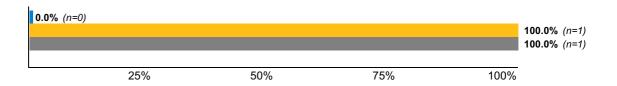




Experiential 85: What type of field experience or practicum was this?

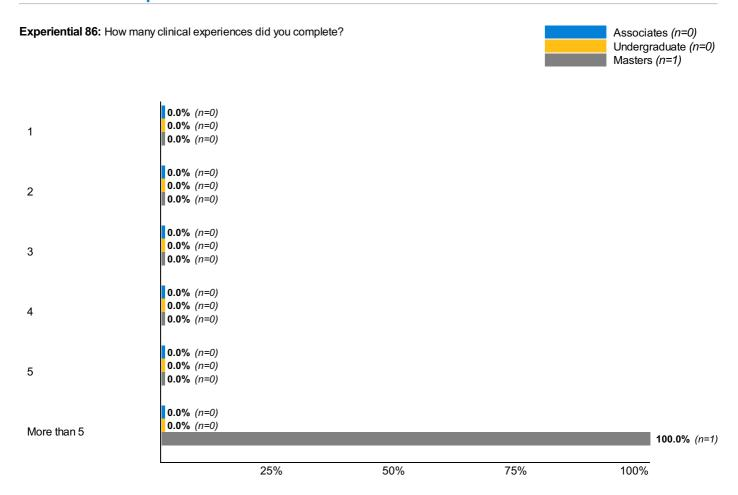


For experience only (Paid)













Experiential 87: Please indicate if these experiences were full or part-time. (Select all that apply)



Full-time



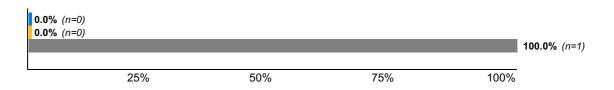




Experiential 88: What types of clinical experiences did you complete? (Select all that apply)



For experience only (Paid)







Experiential 89: Were you offered full-time employment as result of any of your clinical experiences?



I'd rather not answer



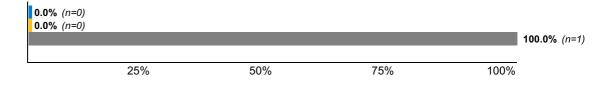




Experiential 90: How helpful were your clinical experiences in preparing you for the workplace/your career?



Helpful

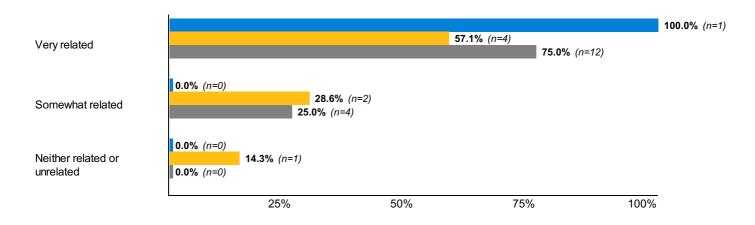






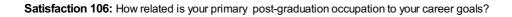
Satisfaction 105: How related is your primary post-graduation occupation to your program/area of study?



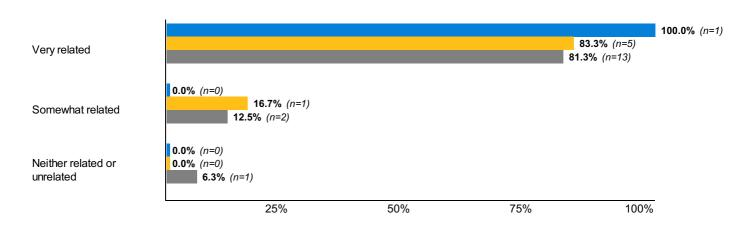










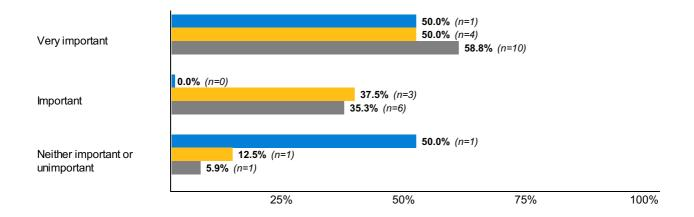






Satisfaction 107: How important to you is it that your primary post-graduation occupation or career is related to your program/area of study?



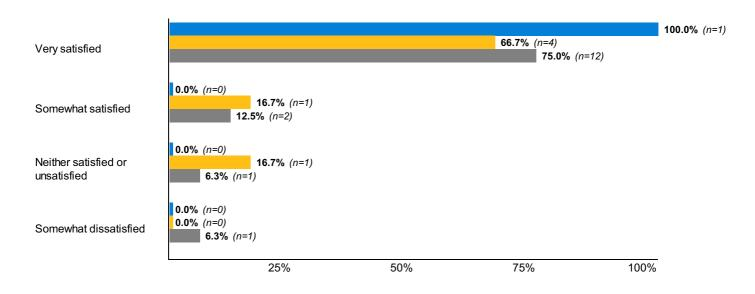






Satisfaction 108: How satisfied are you with your primary post-graduation occupation?









Motivation

Motivation 109: Which of these best describes your situation before beginning the degree you recently completed? (Select all that apply)

	Associates n=2	Undergraduate n=8	Masters n=17
Working full-time	50.0% (n=1)	62.5% (<i>n</i> =5)	70.6% (n=12)
Recently completed post-secondary education	0.0% (n=0)	25.0% (n=2)	17.6% (n=3)
Other	50.0% (n=1)	0.0% (n=0)	5.9% (n=1)
Recently completed high school or GED	0.0% (n=0)	12.5% (n=1)	5.9% (n=1)
Engaged in military service	0.0% (n=0)	0.0% (n=0)	11.8% (n=2)
Working part-time	0.0% (n=0)	0.0% (n=0)	5.9% (n=1)
Unemployed and not seeking employment	0.0% (n=0)	12.5% (n=1)	0.0% (n=0)





Motivation

Motivation 110: What was your primary motivation when beginning the degree you recently completed?

	Associates n=2	Undergraduate n=8	Masters n=17
Employment opportunities	50.0% (n=1)	62.5% (<i>n</i> =5)	70.6% (n=12)
Professional prestige	0.0% (n=0)	12.5% (n=1)	11.8% (n=2)
Personal enrichment	0.0% (n=0)	12.5% (n=1)	11.8% (n=2)
Income potential	50.0% (n=1)	0.0% (n=0)	5.9% (n=1)
Job satisfaction	0.0% (n=0)	12.5% (n=1)	0.0% (n=0)





Motivation

Motivation 111: What was your primary motivation when finishing the degree you recently completed?

	Associates n=2	Undergraduate n=8	Masters n=17
Employment opportunities	50.0% (n=1)	37.5% (n=3)	64.7 % (n=11)
Personal enrichment	0.0% (n=0)	12.5% (n=1)	23.5% (n=4)
Job satisfaction	0.0% (n=0)	25.0% (n=2)	5.9% (n=1)
Income potential	50.0% (n=1)	25.0% (n=2)	0.0% (n=0)
Professional prestige	0.0% (n=0)	0.0% (n=0)	5.9% (n=1)

The **Outcomes** Survey...



Motivation

Motivation 112: How helpful was your degree in allowing you to affect each of the following outcomes? Please rate each option from "Very Unhelpful" to "Very Helpful."

	Associates n=2	Undergraduate n=7	Masters n=17
Employment opportunities = Very Helpful	0.0% (n=0)	14.3% (n=1)	41.2% (n=7)
Employment opportunities = Helpful	0.0% (n=0)	42.9% (n=3)	47.1% (n=8)
Employment opportunities = Neither Helpful nor Unhelpful	50.0% (n=1)	14.3% (n=1)	5.9% (n=1)
Employment opportunities = Unhelpful	0.0% (n=0)	14.3% (n=1)	0.0% (n=0)
Employment opportunities = Very Unhelpful	0.0% (n=0)	14.3% (n=1)	0.0% (n=0)
Employment opportunities = Have not yet formed opinion	50.0% (n=1)	0.0% (n=0)	5.9% (n=1)
Impact on society = Very Helpful	0.0% (n=0)	14.3% (n=1)	11.8% (n=2)
Impact on society = Helpful	0.0% (n=0)	42.9% (n=3)	52.9% (n=9)
Impact on society = Neither Helpful nor Unhelpful	50.0% (n=1)	28.6% (n=2)	23.5% (n=4)
Impact on society = Unhelpful	0.0% (n=0)	0.0% (n=0)	0.0% (n=0)
Impact on society = Very Unhelpful	0.0% (n=0)	0.0% (n=0)	0.0% (n=0)
Impact on society = Have not yet formed opinion	50.0% (n=1)	0.0% (n=0)	11.8% (n=2)
Income potential = Very Helpful	0.0% (n=0)	28.6% (n=2)	35.3% (n=6)
Income potential = Helpful	0.0% (n=0)	28.6% (n=2)	47.1% (n=8)
Income potential = Neither Helpful nor Unhelpful	50.0% (n=1)	14.3% (n=1)	11.8% (n=2)
Income potential = Unhelpful	0.0% (n=0)	14.3% (n=1)	0.0% (n=0)
Income potential = Very Unhelpful	0.0% (n=0)	14.3% (n=1)	0.0% (n=0)
Income potential = Have not yet formed opinion	50.0% (n=1)	0.0% (n=0)	5.9% (n=1)
Job satisfaction = Very Helpful	0.0% (n=0)	14.3% (n=1)	29.4% (n=5)
Job satisfaction = Helpful	0.0% (n=0)	28.6% (n=2)	58.8% (n=10)

Job satisfaction = Neither Helpful nor Unhelpful	50.0 % (n=1)	28.6% (n=2)	11.8% (n=2)
Job satisfaction = Unhelpful	0.0% (n=0)	0.0% (n=0)	0.0% (n=0)
Job satisfaction = Very Unhelpful	0.0% (n=0)	14.3% (n=1)	0.0% (n=0)
Job satisfaction = Have not yet formed opinion	50.0% (n=1)	14.3% (n=1)	0.0% (n=0)
Personal enrichment = Very Helpful	0.0% (n=0)	14.3% (n=1)	23.5% (n=4)
Personal enrichment = Helpful	0.0% (n=0)	42.9% (n=3)	64.7% (n=11)
Personal enrichment = Neither Helpful nor Unhelpful	50.0% (n=1)	14.3% (n=1)	11.8% (n=2)
Personal enrichment = Unhelpful	0.0% (n=0)	0.0% (n=0)	0.0% (n=0)
Personal enrichment = Very Unhelpful	0.0% (n=0)	14.3% (n=1)	0.0% (n=0)
Personal enrichment = Have not yet formed opinion	50.0% (n=1)	14.3% (n=1)	0.0% (n=0)
Professional prestige = Very Helpful	0.0% (n=0)	14.3% (n=1)	23.5% (n=4)
Professional prestige = Helpful	0.0% (n=0)	42.9% (n=3)	64.7% (n=11)
Professional prestige = Neither Helpful nor Unhelpful	50.0% (n=1)	14.3% (n=1)	5.9% (n=1)
Professional prestige = Unhelpful	0.0% (n=0)	0.0% (n=0)	0.0% (n=0)
Professional prestige = Very Unhelpful	0.0% (n=0)	0.0% (n=0)	0.0% (n=0)
Professional prestige = Have not yet formed opinion	50.0% (n=1)	28.6% (n=2)	5.9% (n=1)